
Common Mode Chokes for Critical Applications



- Eliminates virtually all common mode noise in high-speed, differential mode signal transmission applications such as USB 2.0, IEEE1394, HDMI and LVDS.
- Most provide >25 dB common mode attenuation and >100 ohms impedance.

Core material Ferrite

Terminations Gold over nickel over silver-palladium-glass frit. Other terminations available at additional cost

Weight 14.9 - 20.0 mg

Ambient temperature -40°C to +85°C with Irms current Maximum part temperature +105°C (ambient + temp rise).

Storage temperature Component: -55°C to +105°C.

Tape and reel packaging: -55°C to +80°C

Resistance to soldering heat Max three 40 second reflows at +260°C, parts cooled to room temperature between cycles

Moisture Sensitivity Level (MSL) 1 (unlimited floor life at <30°C / 85% relative humidity)

Packaging 2000 per 7"reel; Plastic tape: 8 mm wide, 0.23 mm thick, 4 mm pocket spacing, 1.14 mm pocket depth

	Common mode peak impedance	Cutoff frequency ²	Common mode attenuation typ (dB)			Inductance ³	DCR max ⁴	Isolation ⁵	Irms ⁶
Part number ¹	· (kOhms)	(GHz)	10 MHz	100 MHz	500 MHz	min (nH)	(Ohms)	(Vrms)	(mA)
CP336FRA421MAZ	>0.22 @ >3.0 GHz	3.5	0.88	4.46	7.12	23	0.12	250	500
CP336FRA901MAZ	>0.29 @ >3.0 GHz	2.5	0.52	7.25	12.41	47	0.17	250	500
CP336FRA172MAZ	0.64 @ 1.8 GHz	1.8	4.36	12.3	16.85	84	0.25	250	500
CP336FRA262MAZ	0.82 @ 1.8 GHz	1.5	7.60	15.32	20.10	147	0.26	250	500
CP336FRA372MAZ	1.06 @ 1.4 GHz	0.82	9.66	18.53	23.42	189	0.32	250	500
CP336FRA502MAZ	1.42 @ 1.1 GHz	0.70	8.17	20.29	26.14	273	0.37	250	500
CP336FRA672MAZ	1.75 @ 0.93 GHz	0.46	12.50	22.88	28.16	322	0.45	250	500
CP336FRA902MAZ	2.06 @ 0.81 GHz	0.47	10.69	24.80	29.75	413	0.65	250	250

1. When ordering, please specify ${\bf termination}$ and ${\bf testing}$ codes:

CP336FRA902MAZ

Termination: A = Gold over nickel over silver-palladium-glass frit

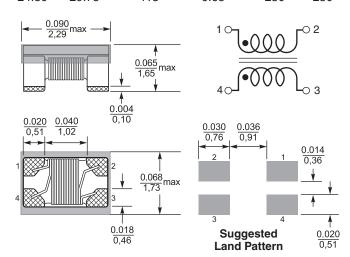
Special order:

- C = Tin-lead over gold over nickel over silver-palladiumglass frit
- F = Tin-silver-copper over gold over nickel over silverpalladium-glass frit

Testing: Z = Unscreened

H = Group A screening per Coilcraft CP-SA-10001
All screening performed to the document's latest revision
Custom screening also available

- 2. Frequency at which the differential mode attenuation equals -3 dB.
- Inductance is measured on an Agilent 4286A (or equivalent) with a Coilcraft SMD-A test fixture using the listed correlation.
- DCR is measured on a Keithley 580 Micro-ohmmeter (or equivalent) with a Coilcraft CCF858 test fixture.
- 5. Winding to winding isolation (hipot) tested for one minute.
- 6. Current per winding that causes a 20°C rise from 25°C ambient. Refer to Doc 362 "Soldering Surface Mount Components" before soldering.



Note: Dimensions are before solder application. For maximum overall dimensions including solder, add 0.0025 in / 0,064 mm to width and 0.006 in / 0,15 mm to length and

Dimensions are in inches

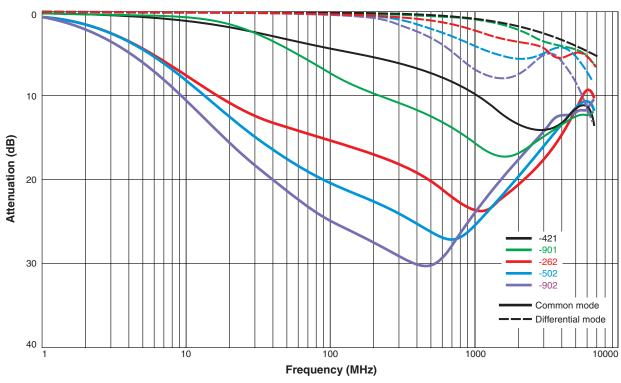
Document CP306-1 Revised 05/19/22



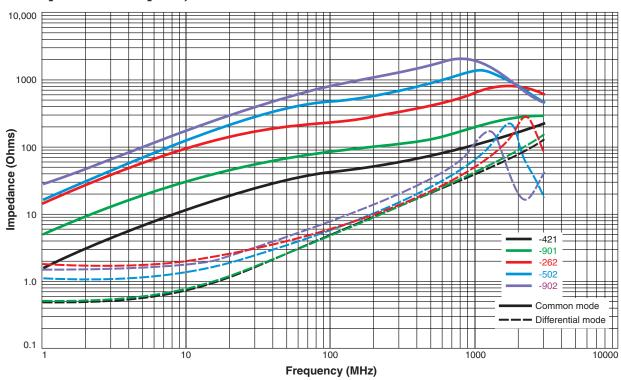
1102 Silver Lake Road Cary, IL 60013 Phone 800-981-0363 Fax 847-639-1508 Email cps@coilcraft.com www.coilcraft-cps.com This product may not be used in medical or high risk applications without prior Coilcraft approval. Specifications subject to change without notice. Please check our web site for latest information.

0805 Common Mode Choke — CP336FRA

Typical Attenuation (Ref: 50 Ohms)



Typical Impedance vs Frequency





This product may not be used in medical or high risk applications without prior Coilcraft approval. Specifications subject to change without notice. Please check our web site for latest information.